FY 2016 IECC Student Satisfaction Survey

Description: Add 3 questions regarding IECC online transcript services and move Question 4. I want to be able to move questions once I receive the

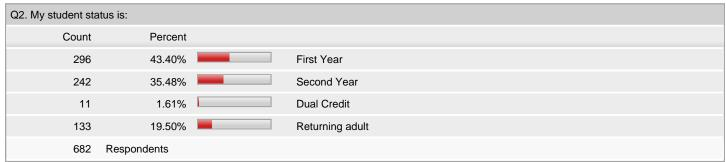
project.

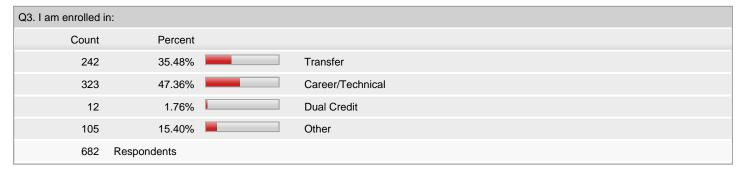
Date Created: 2/2/2016 11:38:00 AM

Date Range: 3/14/2016 12:00:00 AM - 4/8/2016 11:59:00 PM

Total Respondents: 682



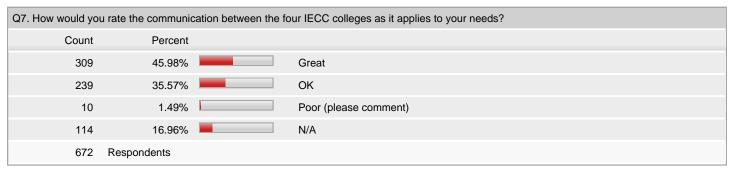




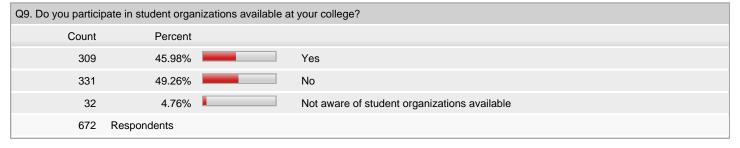
Q4. What is your current enrollment status?					
Count	Percent				
550	80.65%		Full-time (12 credit hours or more)		
87	12.76%		Part-time (5-11 hours)		
45	6.60%		Part-time (4 hours or less)		
682	Respondents				

Q5. When do you	attend classes?		
Count	Respondent %	Response %	
603	89.73%	66.41%	Day classes
142	21.13%	15.64%	Evening classes
143	21.28%	15.75%	Online
11	1.64%	1.21%	Dual Credit at High School
9	1.34%	0.99%	Dual Credit at College
672	Respondents		
908	Responses		

Q6. Please check	Q6. Please check the following formats that you use to access the IECC Catalog.						
Count	Respondent %	Response %					
157	23.36%	20.88%		Printed Copy			
286	42.56%	38.03%		On-line Catalog			
309	45.98%	41.09%		I do not use the IECC catalog			
672	Respondents						
752	Responses						



Q8. Which websit	28. Which websites do you access to receive information from the colleges?						
Count	Respondent %	Response %					
189	28.13%	15.40%	College Homepage				
591	87.95%	48.17%	Entrata				
166	24.70%	13.53%	Facebook				
281	41.82%	22.90%	IECC Homepage				
672	Respondents						
1227	Responses						



Q10. Do you know	Q10. Do you know about IECC's online transcript ordering and delivery service through National Student Clearinghouse?					
Count	Percent					
270	41.67%		Yes			
378	58.33%		No			
648	Respondents					

Q11. Please respo	Q11. Please respond with your level of satisfaction regarding IECC's online transcript ordering and delivery service:				
Count	Percent				
98	15.12%		Very satisfied		
191	29.48%		Satisfied		
18	2.78%		Dissatisfied		
4	0.62%		Very dissatisfied		
337	52.01%		N/A		
648	Respondents				

Q13. Please respo	nd with your level of	satisfaction regarding	ng the following services at your college My advisor is helpful and knowledgeable.
Count	Percent		
400	61.73%		Very satisfied
205	31.64%		Satisfied
15	2.31%		Dissatisfied
7	1.08%		Very dissatisfied
21	3.24%		N/A
648	Respondents		



Q15. Please respo	and with your level of	satisfaction regarding	ng the following services at your college The Business Office personnel are helpful and
Count	Percent		
358	55.25%		Very satisfied
241	37.19%		Satisfied
11	1.70%		Dissatisfied
8	1.23%		Very dissatisfied
30	4.63%		N/A
648	Respondents		

	Q16. Please respond with your level of satisfaction regarding the following services at your college The Financial Aid personnel are helpful and knowledgeable, regardless of your eligibility.					
Count	Percent					
352	54.32%		Very satisfied			
216	33.33%		Satisfied			
16	2.47%		Dissatisfied			
6	0.93%		Very dissatisfied			
58	8.95%		N/A			
648	Respondents					

	Q17. Please respond with your level of satisfaction regarding the following services at your college Please rate your level of satisfaction with the Registration Services.					
Count	Percent					
387	59.72%		Very satisfied			
235	36.27%		Satisfied			
9	1.39%		Dissatisfied			
3	0.46%		Very dissatisfied			
14	2.16%		N/A			
648	Respondents					

Q18. Please respo my schedule.	and with your level of satisfaction rega	arding the following services at your college Student Services office hours are convenient to
Count	Percent	
367	56.64%	Very satisfied
240	37.04%	Satisfied
13	2.01%	Dissatisfied
1	0.15%	Very dissatisfied
27	4.17%	N/A
648	Respondents	



at reasonable price	es.	
Count	Percent	
219	33.80%	Very satisfied
179	27.62%	Satisfied
29	4.48%	Dissatisfied
13	2.01%	Very dissatisfied
208	32.10%	N/A
648	Respondents	

Q20. Please respond with your level of satisfaction regarding the following services at your college. - The student cafeteria offers a selection of items

Q22. Please rate y	our level of satisfacti	on with the following	g Library Services: - Time of Availability
Count	Percent		
331	51.48%		Very Satisfied
224	34.84%		Satisfied
21	3.27%		Dissatisfied
5	0.78%		Very Unsatisfied
62	9.64%		N/A
643	Respondents		

Q23. Please rate y	our level of satisfaction	on with the following	g Library Services: - Resources available on site
Count	Percent		
337	52.41%		Very Satisfied
232	36.08%		Satisfied
9	1.40%		Dissatisfied
1	0.16%		Very Unsatisfied
64	9.95%		N/A
643	Respondents		

Q24. Please rate y	our level of satisfact	ion with the following	g Library Services: - Assistance with accessing resources online
Count	Percent		
349	54.28%		Very Satisfied
211	32.81%		Satisfied
5	0.78%		Dissatisfied
1	0.16%		Very Unsatisfied
77	11.98%		N/A
643	Respondents		

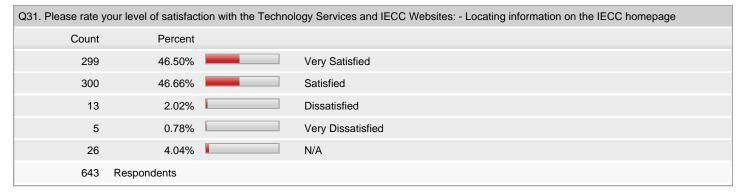
Q25. Please rate y	our level of satisfact	ion with the following	g Library Services: - Library personnel are helpful and knowledgeable
Count	Percent		
379	58.94%		Very Satisfied
182	28.30%		Satisfied
4	0.62%		Dissatisfied
1	0.16%		Very Unsatisfied
77	11.98%		N/A
643	Respondents		

Q27. Please rate your level of satisfaction with the Technology Services and IECC Websites: - Entrata				
Count	Percent	<i>-</i> ,		
354	55.05%	Very Satisfied		
259	40.28%	Satisfied		
11	1.71%	Dissatisfied		
4	0.62%	Very Dissatisfied		
15	2.33%	N/A		
643	Respondents			

Q28. Please rate y	Q28. Please rate your level of satisfaction with the Technology Services and IECC Websites: - Helpdesk Services				
Count	Percent				
258	40.12%		Very Satisfied		
262	40.75%		Satisfied		
7	1.09%		Dissatisfied		
1	0.16%		Very Dissatisfied		
115	17.88%		N/A		
643	Respondents				

Q29. Please rate y	our level of satisfact	ion with the Technol	ogy Services and IECC Websites: - D2L
Count	Percent		
335	52.10%		Very Satisfied
262	40.75%		Satisfied
15	2.33%		Dissatisfied
5	0.78%		Very Dissatisfied
26	4.04%		N/A
643	Respondents		

Q30. Please rate y	our level of satisfact	ion with the Technol	ogy Services and IECC Websites: - Accessing online classes and materials
Count	Percent		
320	49.77%		Very Satisfied
252	39.19%		Satisfied
6	0.93%		Dissatisfied
4	0.62%		Very Dissatisfied
61	9.49%		N/A
643	Respondents		



Q32. Please rate y	our level of satisfact	ion with the Technol	ogy Services and IECC Websites: - Locating information on the College homepage
Count	Percent		
291	45.26%		Very Satisfied
300	46.66%		Satisfied
15	2.33%		Dissatisfied
1	0.16%		Very Dissatisfied
36	5.60%		N/A
643	Respondents		

641	Respondents		
5	0.78%		Very Dissatisfied
19	2.96%		Dissatisfied
258	40.25%		Satisfied
359	56.01%		Very Satisfied
Count	Percent		
Q34. Please rate y	our level of satisfact	ion regarding acade	mics: - Quality of instruction

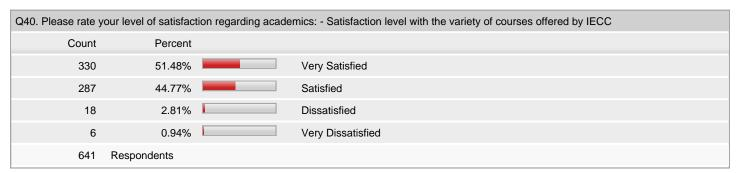
Q35. Please rate y	our level of satisfact	ion regarding acade	mics: - Instructor provides feedback in a timely manner regarding course progress
Count	Percent		
358	55.85%		Very Satisfied
253	39.47%		Satisfied
22	3.43%		Dissatisfied
8	1.25%		Very Dissatisfied
641	Respondents		

Q36. Please rate y	our level of satisfact	ion regarding acade	mics: - Courses of instruction are academically challenging
Count	Percent		
361	56.32%		Very Satisfied
258	40.25%		Satisfied
14	2.18%		Dissatisfied
8	1.25%		Very Dissatisfied
641	Respondents		

Q37. Please rate your level of satisfaction regarding academics: - Satisfaction level with class size			
Count	Percent		
393	61.31%		Very Satisfied
233	36.35%		Satisfied
9	1.40%		Dissatisfied
6	0.94%		Very Dissatisfied
641	Respondents		

Q38. Please rate y	our level of satisfact	ion regarding acader	nics: - Computer labs or science labs are adequate to meet the objectives of the course
Count	Percent		
354	55.23%		Very Satisfied
263	41.03%		Satisfied
8	1.25%		Dissatisfied
16	2.50%		Very Dissatisfied
641	Respondents		

Q39. Please rate your level of satisfaction regarding academics: - Courses are available at the times you want or need them			
Count	Percent		
342	53.35%		Very Satisfied
273	42.59%		Satisfied
17	2.65%		Dissatisfied
9	1.40%		Very Dissatisfied
641	Respondents		



Q41. Please rate y individual	our level of satisfact	tion regarding acade	mics: - Faculty and staff, with whom you come in contact, respect you as an
Count	Percent		
404	63.03%		Very Satisfied
219	34.17%		Satisfied
15	2.34%		Dissatisfied
3	0.47%		Very Dissatisfied
641	Respondents		

Q43. Would you recommend this college to others?			
Count	Percent		
402	63.11%	Yes, definitely recommend	
209	32.81%	Yes, likely to recommend	
21	3.30%	No, not likely to recommend	
5	0.78%	No, definitely would not recommend	
637	Respondents		