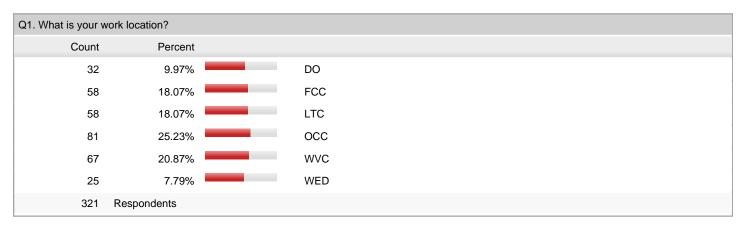
IECC FY2020 Employee Satisfaction Survey

Description

Date Created: 9/6/2019 10:57:28 AM

Date Range: 10/7/2019 7:56:00 AM - 11/1/2019 11:59:00 PM

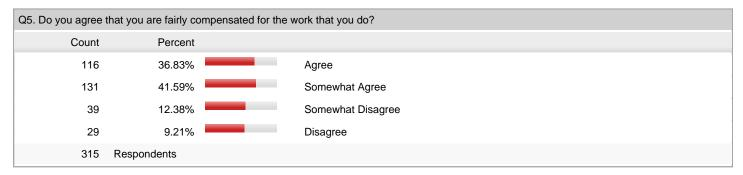
Total Respondents: 321



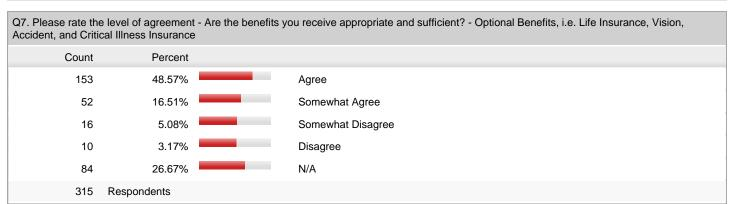


Q3. What is your e	employee classification? (0	tional)
Count	Percent	
26	8.70%	Administrative
76	25.42%	Professional/Non-Faculty
42	14.05%	Clerical/Secretary
122	40.80%	Faculty
19	6.35%	Maintenance/Custodial
14	4.68%	Technical
299	Respondents	

Q4. How many year	ars of service have you completed? (C	Optional)
Count	Percent	
94	30.92%	0-3 years
101	33.22%	4-10 years
72	23.68%	11-20 years
37	12.17%	21+ years
304	Respondents	



Q6. Please rate the	e level of agreement - Are th	e benefits you receive appropriate and sufficient? - Medical Benefits
Count	Percent	
128	40.63%	Agree
69	21.90%	Somewhat Agree
16	5.08%	Somewhat Disagree
15	4.76%	Disagree
87	27.62%	N/A
315	Respondents	

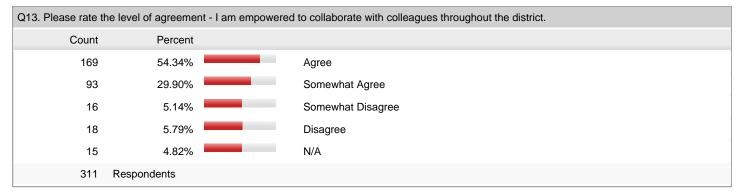


Q8. Please rate the	e level of agreement - Are the be	nefits you receive appropriate and sufficient? - Dental Benefits
Count	Percent	
149	47.30%	Agree
57	18.10%	Somewhat Agree
15	4.76%	Somewhat Disagree
11	3.49%	Disagree
83	26.35%	N/A
315	Respondents	

Q10. Please rate the	ne level of agreement - My colleg	e or worksite does a good job of keeping me informed about changes that affect my work.
Count	Percent	
182	58.52%	Agree
92	29.58%	Somewhat Agree
21	6.75%	Somewhat Disagree
13	4.18%	Disagree
3	0.96%	N/A
311	Respondents	

Q11. Please rate th	ne level of agreement - The Dis	trict does a good job of keeping me informed about changes that affect all employees.
Count	Percent	
181	58.20%	Agree
95	30.55%	Somewhat Agree
19	6.11%	Somewhat Disagree
11	3.54%	Disagree
5	1.61%	N/A
311	Respondents	

Q12. Please rate the	he level of agreement - I am empo	owered to collaborate with colleagues throughout at my college/worksite.
Count	Percent	
207	66.56%	Agree
71	22.83%	Somewhat Agree
14	4.50%	Somewhat Disagree
11	3.54%	Disagree
8	2.57%	N/A
311	Respondents	

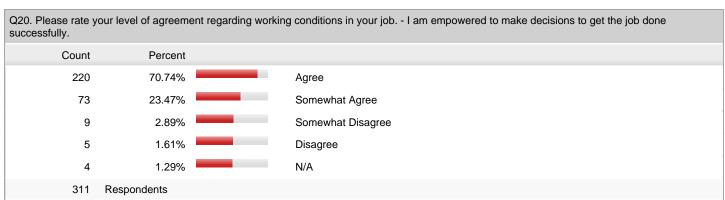


Q16. Please rate y	our level of agreement regarding	working conditions in your job My workload is fair and reasonable.
Count	Percent	
184	59.16%	Agree
89	28.62%	Somewhat Agree
23	7.40%	Somewhat Disagree
12	3.86%	Disagree
3	0.96%	N/A
311	Respondents	

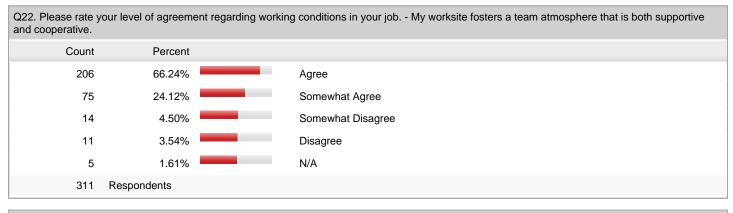
Q17. Please rate y	our level of agreement re	garding working conditions in your job My physical environment is suitable for the work I do.
Count	Percent	
216	69.45%	Agree
67	21.54%	Somewhat Agree
21	6.75%	Somewhat Disagree
6	1.93%	Disagree
1	0.32%	N/A
311	Respondents	

Count Percent 188 60.45% Agree 89 28.62% Somewhat Agree 19 6.11% Somewhat Disagree 13 4.18% Disagree 2 0.64% N/A	Q18. Please rate y	our level of agreement regard	ding working conditions in your job I am provided the necessary resources to accomplish my work.
89	Count	Percent	
19 6.11% Somewhat Disagree 13 4.18% Disagree 2 0.64% N/A	188	60.45%	Agree
13 4.18% Disagree 2 0.64% N/A	89	28.62%	Somewhat Agree
2 0.64% N/A	19	6.11%	Somewhat Disagree
	13	4.18%	Disagree
244 Person dente	2	0.64%	N/A
311 Respondents	311	Respondents	

Q19. Please rate y	our level of agreement regardin	g working conditions in your job The work is fairly distributed in my department.
Count	Percent	
188	60.45%	Agree
77	24.76%	Somewhat Agree
17	5.47%	Somewhat Disagree
14	4.50%	Disagree
15	4.82%	N/A
311	Respondents	



Q21. Please rate y	our level of agreement regardir	g working conditions in your job I am reimbursed fairly for travel and other work-related expenses.
Count	Percent	
174	55.95%	Agree
55	17.68%	Somewhat Agree
13	4.18%	Somewhat Disagree
13	4.18%	Disagree
56	18.01%	N/A
311	Respondents	



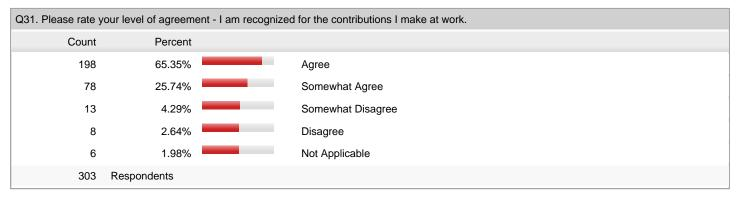
Q24. Please rate your level of agreement: - The level of professional development/training by IECC is appropriate to keep up with my professional needs.		
Count	Percent	
148	48.05%	Agree
105	34.09%	Somewhat Agree
23	7.47%	Somewhat Disagree
8	2.60%	Disagree
24	7.79%	N/A
308	Respondents	

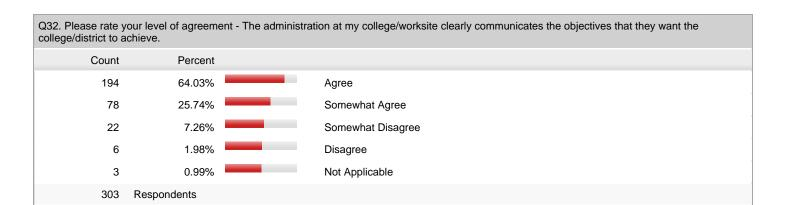
Q25. Please rate y	our level of agreement: - I am s	supported in pursuing external professional development/training by my supervisor.
Count	Percent	
191	62.01%	Agree
64	20.78%	Somewhat Agree
14	4.55%	Somewhat Disagree
6	1.95%	Disagree
33	10.71%	N/A
308	Respondents	

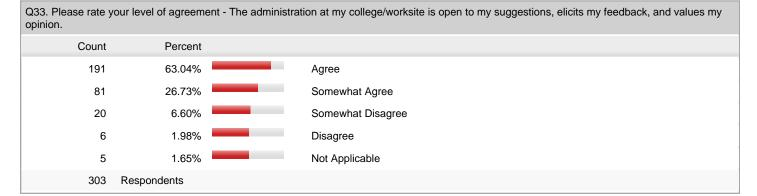


Q27. Please rate y	our level of agreement: - The evalua	tion process is constructive and encourages me to enhance my job performance.
Count	Percent	
146	47.40%	Agree
94	30.52%	Somewhat Agree
16	5.19%	Somewhat Disagree
23	7.47%	Disagree
29	9.42%	N/A
308	Respondents	

Q30. Please rate y	our level of agreement - My supervis	sor is open to my suggestions, elicits my feedback and values my opinion.
Count	Percent	
235	77.56%	Agree
48	15.84%	Somewhat Agree
10	3.30%	Somewhat Disagree
6	1.98%	Disagree
4	1.32%	Not Applicable
303	Respondents	







Q34. Please rate y	our level of agreement - The administ	tration at my college/worksite is available to staff/faculty within a reasonable time frame.
Count	Percent	
221	72.94%	Agree
66	21.78%	Somewhat Agree
10	3.30%	Somewhat Disagree
2	0.66%	Disagree
4	1.32%	Not Applicable
303	Respondents	

Q35. Please rate y	our level of agreement - The administ	tration at my college/worksite is committed to the mission and values of IECC.
Count	Percent	
229	75.58%	Agree
63	20.79%	Somewhat Agree
7	2.31%	Somewhat Disagree
1	0.33%	Disagree
3	0.99%	Not Applicable
303	Respondents	



Q37. Please rate y	our level of agreement - 7	The District Office administration is committed to the mission and values of IECC.
Count	Percent	
220	72.61%	Agree
56	18.48%	Somewhat Agree
6	1.98%	Somewhat Disagree
4	1.32%	Disagree
17	5.61%	Not Applicable
303	Respondents	

Q38. Please rate y	our level of agreement - I trust the dis	strict administration, presidents, and deans to make the right decisions for IECC?
Count	Percent	
185	61.06%	Agree
88	29.04%	Somewhat Agree
14	4.62%	Somewhat Disagree
10	3.30%	Disagree
6	1.98%	Not Applicable
303	Respondents	

Q40. Overall, I am satisfied with my employment.		
Count	Percent	
114	37.62%	Very Satisfied
161	53.14%	Satisfied
24	7.92%	Unsure
3	0.99%	Dissatisfied
1	0.33%	Very Dissatisfied
303	Respondents	

Q42. Please rate on a scale of 0-10 the likelihood of recommending IECC to a prospective employee.		
Count	Percent	
1	0.33%	0-Not at all likely
3	0.99%	1
0	0.00%	2
4	1.32%	3
4	1.32%	4
26	8.58%	5-Neutral
18	5.94%	6
25	8.25%	7
48	15.84%	8
51	16.83%	9
123	40.59%	10-Extremely likely
303	Respondents	

Q43. Please rate o	n a scale of 0-10 the likelihoo	d of recommending IECC to a prospective student.
Count	Percent	
1	0.33%	0-Not at all likely
0	0.00%	1
0	0.00%	2
1	0.33%	3
1	0.33%	4
12	3.96%	5-Neutral
6	1.98%	6
14	4.62%	7
25	8.25%	8
40	13.20%	9
203	67.00%	10-Extremely likely
303	Respondents	